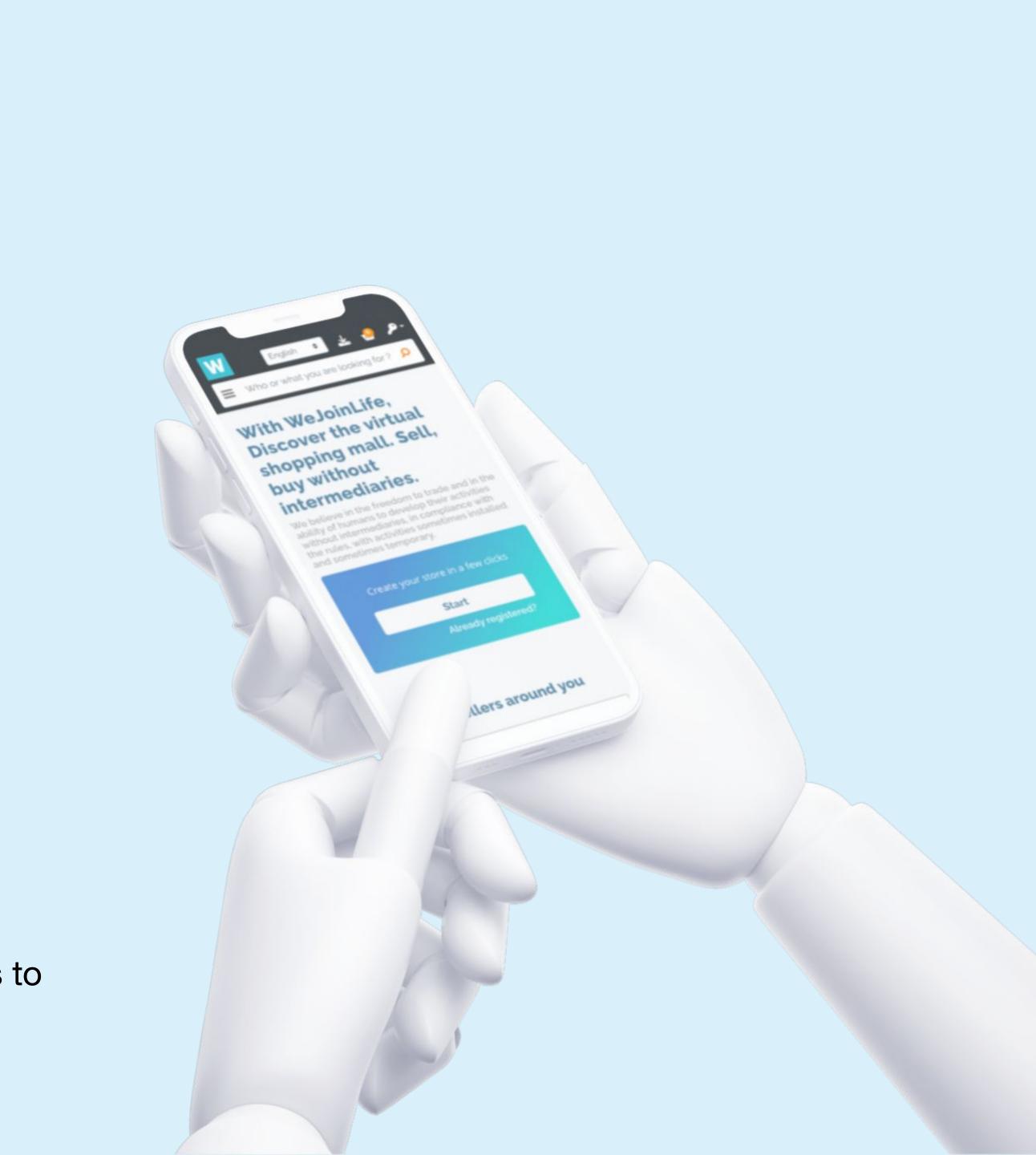
How to add the logo?

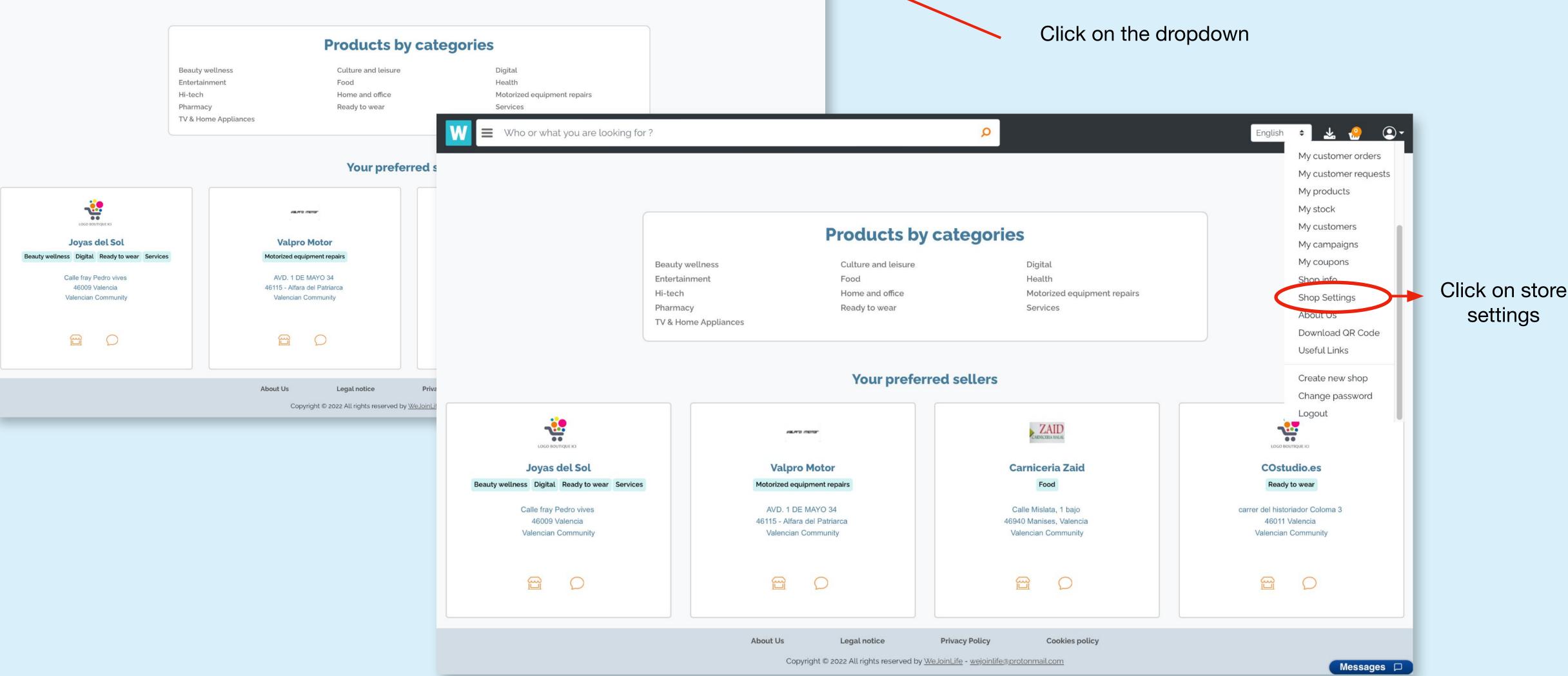
The logo of your store is used for your customers to identify your business



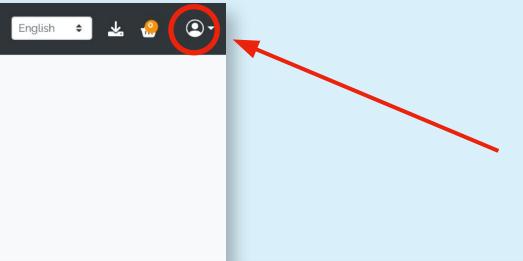




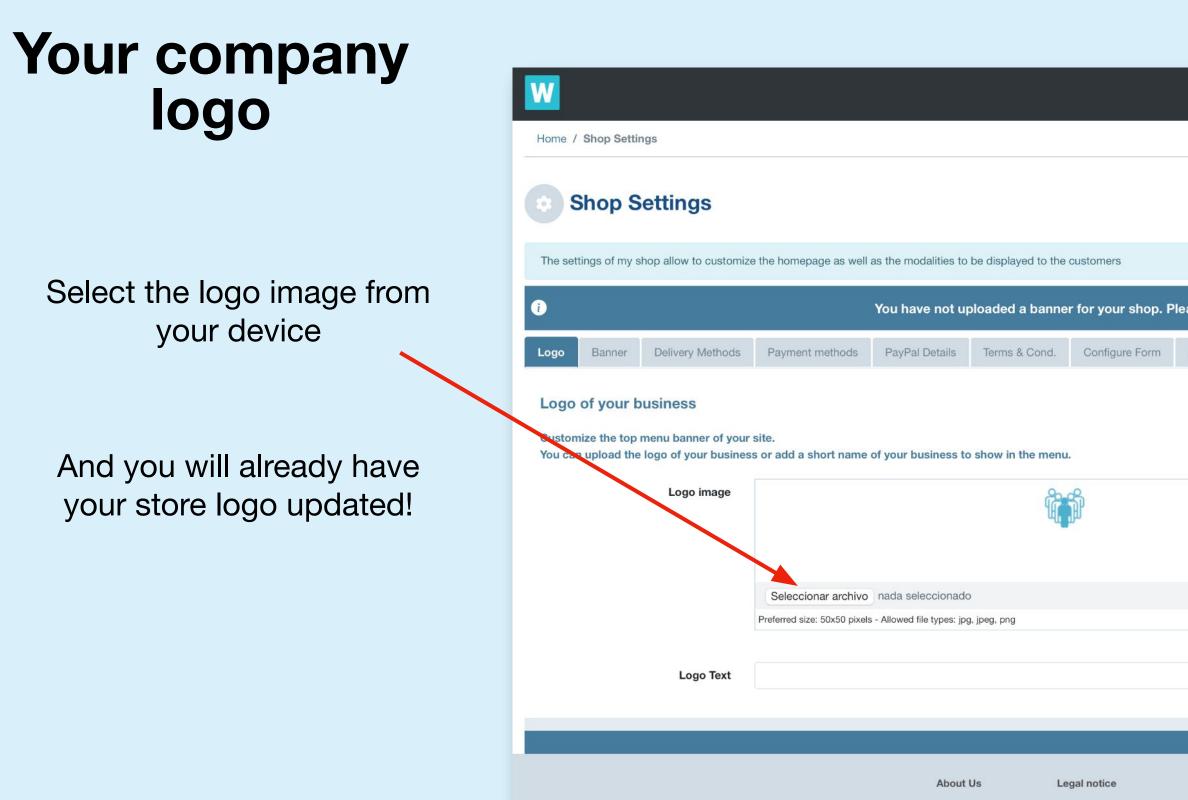
Q











Copyright © 2022 All rights reserved by We



	Engli	sh 💠 Preview	We Join Life 🛛 🖶	1	۰ ۹						
			Preview of	of my shop	් Back						
upload some	e images of your shop.			4							
Products Display	У								orget to you're o	o save wl done!	he
									/		
								English 🗧 F	review We Join Life	⊕ • ≜ 1	-
_	You have not uploaded a banner for your shop					lease upload some ir	nages of your shop.				1
	Logo Banner Delivery Method	s Payment methods	PayPal Details Terr	ms & Cond.	Configure Form	All Products Display					-
	Logo of your business Customize the top menu banner of y You can upload the logo of your busi										
	Logo image		rest III								
ivacy Policy hLife - wejoinlife@p	c			պես	цц						
<u></u>	T.	Seleccionar archivo	nada seleccionado s - Allowed file types: jpg, jpeg,	222							
		Theiened size. 50x30 pixels	- Allowed nie types, jpg, jpeg,	prig	nada	seleccionado					
	Logo Text										
						-					il
					Sa	<i>r</i> e					
										Top of scre	en
			About Us		gal notice	Privacy Policy	Cookies policy				
			Co	opyngnt © 2022	Air rights reserved by J	<u> NeJoinLife</u> - <u>wejoinlife@prot</u>	ommain.com	_	_	Messages 🕻	



